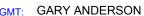


MONTHLY MEMBERSHIP PROGRESS REPORT

District 11 C1

Results as of: 5/31/2014

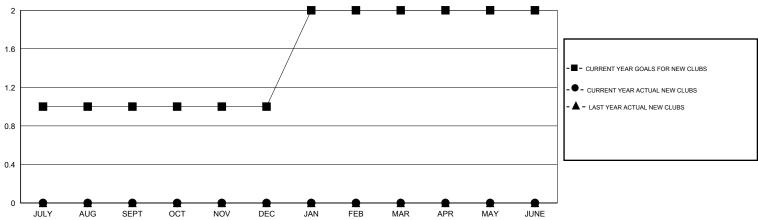


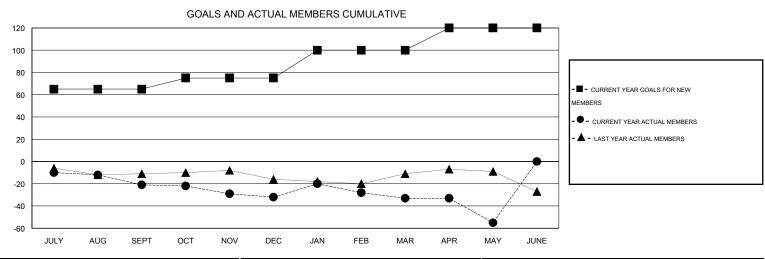
LOCATION MICHIGAN

 $\mathsf{GMT}\;\mathsf{CA}\;1$

		Clubs			Members					
	RESU	LTS FOR 2013-2014			RESULTS FOR 2013-2014					
QUARTER	NEW CLUB GOAL	ACTUAL NEW CLUBS	ACTUAL DROPPED CLUBS	ACTUAL NET GAIN/ LOSS	QUARTER	NEW MEMBER GOAL	ACTUAL TOTAL MEMBERS ADDED	ACTUAL DROPPED MEMBERS	ACTUAL NET GAIN/ LOSS	
JULY/AUG/SEPT	1	0	1	-1	JULY/AUG/SEPT	65	17	38	-21	
OCT/NOV/DEC	0	0	1	-1	OCT/NOV/DEC	10	28	39	-11	
JAN/FEB/MAR	1	0	0	0	JAN/FEB/MAR	25	22	23	-1	
APR/MAY/JUNE	0	0	0	0	APR/MAY/JUNE	20	20	42	-22	

GOALS AND ACTUAL NEW CLUBS CUMULATIVE





DROPPED CLUBS: 2		21 CLUBS OF 42 ADDED 1 OR MORE NEW MEMBERS	GENDER DISTRIBUTION MALE 778 (72.10%)		
			FEMALE	301 (27.90%)	
DROPPED MEMBERS					
DECEASED	13	CLICK HERE FOR HEALTH			212
CLUB CANCELLED 11		ASSESSMENT DATA	FAMILY UNIT MEMBERS		
OTHER	118		HEAD OF HOUSEHOLD NON-HEAD OF HOUSEHOLD		
TOTAL	142				